BIVAR



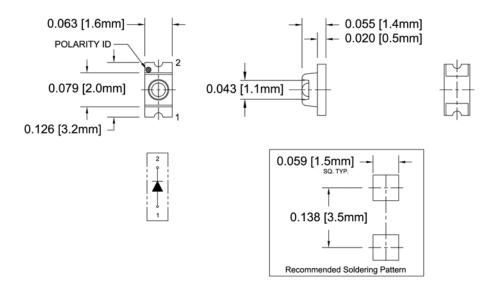
- ♦ Industry Standard 1206 Package
- **♦** RoHS Compliant
- ♦ Water Clear Inner Lens
- ♦ High Luminous Intensity
- ♦ Narrow Viewing Angle
- Ideal for Status Indication, Display, and Backlighting



Bivar Surface Mount 1206 Inner Lens package LED may be used in nearly any lighting or indication application. The water clear inner lens provides a narrow viewing angle and high luminous intensity making it suitable for small scale applications such as display, backlighting, and general indication. Low power consumption and excellent long life reliability are ideal for battery powered equipment. Wide variety of wavelength and intensity combinations are available to meet any illumination need. The SM1206-IL LED is packaged in standard tape and reels for pick and place assemblies.

Part Number	Material	Emitted Color	Peak Wavelength λp(nm) TYP.	Lens Appearance	Luminous Intensity (mcd) TYP.	Viewing Angle
SM1206UHC-IL	AlGalnP	HE RED	645	Water Clear	300	30°

Outline Dimensions



Outline Drawings Notes:

- 1. All dimensions are in inches [millimeters].
- 2. Standard tolerance: ±0.010" unless otherwise noted.







Bivar reserves the right to make changes at any time without notice



Absolute Maximum Ratings

T_A = 25°C unless otherwise noted

Power Dissipation	78 mW	
Forward Current (DC)	30 mA	
Peak Forward Current ¹	100 mA	
Reverse Voltage	5 V	
Operating Temperature Range	-30 ~ +80°C	
Storage Temperature Range	-40 ~ +85°C	
Lead Soldering Temperature (3 mm from the base of the epoxy bulb) 2	260°C	

Notes: 1. 10% Duty Cycle, Pulse Width ≤ 0.1 msec.

2. Solder time less than 5 seconds at temperature extreme.

Electrical / Optical Characteristics

 $T_A = 25^{\circ}C \& I_F = 20 \text{ mA}$ unless otherwise noted

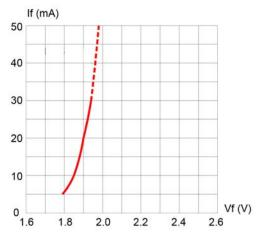
Part Number	Forward Voltage (V) ¹		Recommend Forward Current (mA)		Reverse Current (µA)	Dominant		Luminous Intensity Iv (mcd)			Viewing Angle 2 Θ ½ (deg)			
	MIN	TYP	MAX	MIN	TYP	MAX	MAX	MIN	TYP	MAX	MIN	TYP	MAX	TYP
SM1206UHC-IL	/	2.1	2.6	/	20	/	10	/	631	/	160	300	1	30

Notes: 1. Tolerance of forward voltage: ±0.05V. 2. Tolerance of dominant wavelength: ±1.0nm.



Typical Electrical / Optical Characteristics

T_A = 25°C unless otherwise noted



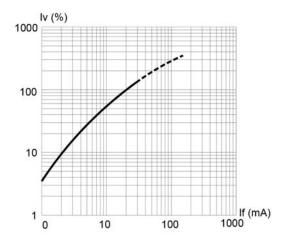
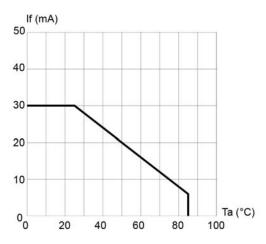


Fig. 1 Forward Current vs. Forward Voltage

Fig. 2 Relative Luminous Intensity vs. Forward Current



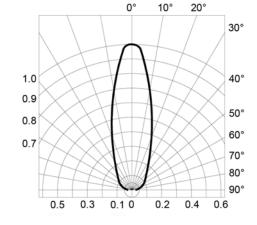
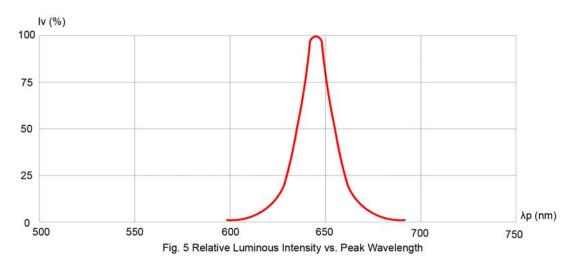


Fig. 3 Forward Current vs. Temperature

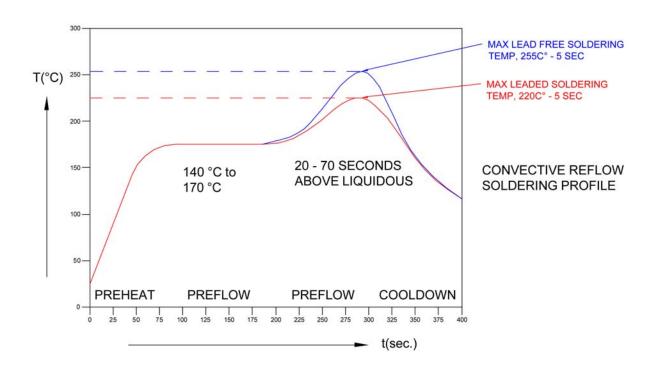
Fig. 4 Directivity Radiation Diagram



Bivar reserves the right to make changes at any time without notice.

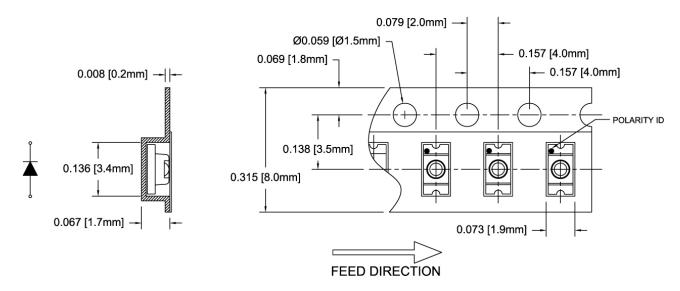


Recommended Soldering Conditions



Tape and Reel Dimensions

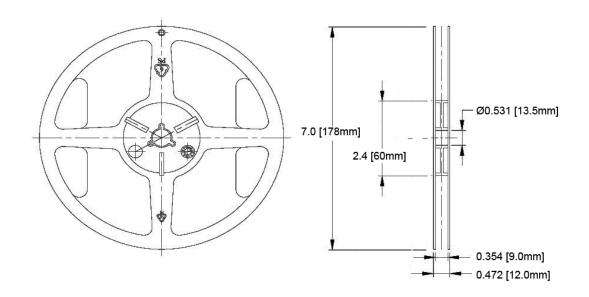
Note: 3000 pcs/Reel



Outline Drawings Notes:

- All dimensions are in inches [millimeters].
 Standard tolerance: ±0.010" unless otherwise noted.

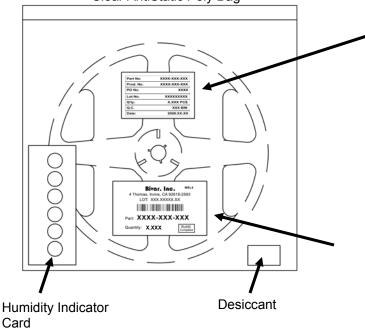




Packaging and Labeling Plan

Note: 1 Reel / Bag





Outline Drawings Notes:

1. All dimensions are in inches [millimeters].

2. Standard tolerance unless otherwise noted: X.XXX ± 0.010"

 $X.XXX \pm 0.010$ $X.X \pm 0.1$

Part No.	XXXX-XXX-XXX
Prod. No.	XXXX-XXX-XXX
PO No.	xxxx
Lot No.	XXXXXXXX
Q'ty:	X.XXX PCS
Q.C.	XXX BIN
Date:	2008.XX.XX

Internal Quality Control

Bivar. Inc.

MSL4

4 Thomas, Irvine, CA 92618-2593 LOT: XXX.XXXXXXXX



Part: XXXX-XXX

Quantity: X.XXX

RoHS Compliant

Bivar Standard Packaging Label